

SPRINGRIDGE ROAD, RAYMOND, MS 39154

SALE PRICE: \$1,175,850.00

Overby Land • 800 Woodlands Pkwy., Ste. 206 • Ridgeland, MS 39157 • 601.366.8511 • Overby.net



For More Information:

SPRINGRIDGE ROAD, RAYMOND, MS 39154

PROPERTY SUMMARY



PROPERTY DESCRIPTION

Conveniently located between Clinton and Raymond, this prime development property is located just minutes from several major transportation corridors on paved Springridge Road. Quality properties such as this are hard to find. Currently in crop production, this level property can be easily converted into large residential estates or possibly even commercial. Owners may consider subdividing. Call today for a private tour of this beautiful property!

DIRECTIONS:

From I-20 and Springridge Road in Clinton, go south on Springridge Road towards Raymond for 3.2 miles and the property will be on the left. From Hwy 18 and Springridge Road, go north on Springridge Road towards Clinton for 0.70 miles and the property will be on the right.

Springridge Road Frontage: 2,900' +/-

GPS Coordinates at double gate: 32.2792, -90.3366

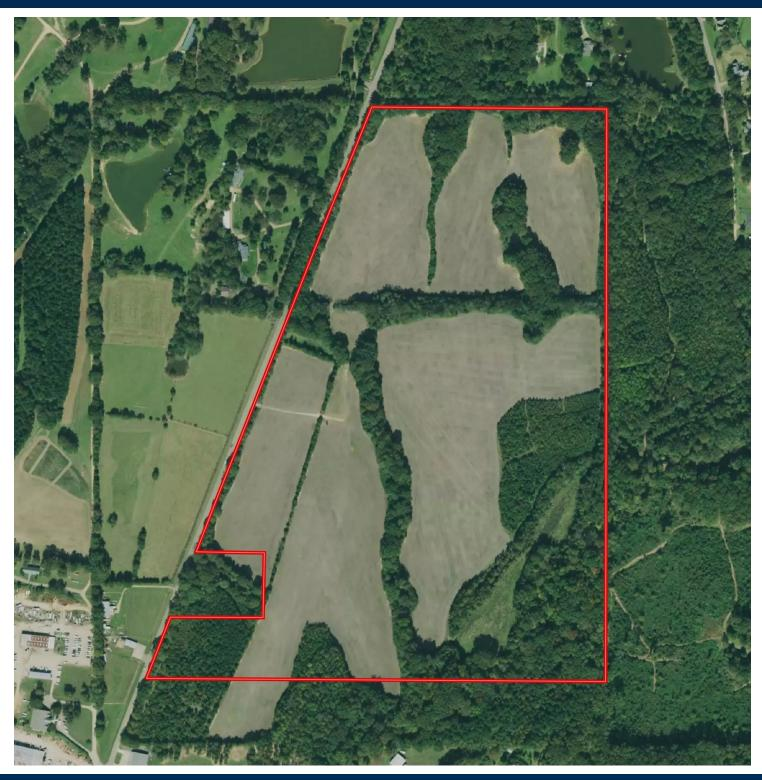
Overby Land • 800 Woodlands Pkwy., Ste. 206 • Ridgeland, MS 39157 • 601.366.8511 • Overby.net



For More Information:

SPRINGRIDGE ROAD, RAYMOND, MS 39154

AERIAL PHOTOGRAPH



Overby Land • 800 Woodlands Pkwy., Ste. 206 • Ridgeland, MS 39157 • 601.366.8511 • Overby.net



For More Information:

SPRINGRIDGE ROAD, RAYMOND, MS 39154

TOPOGRAPHIC MAP



Overby Land • 800 Woodlands Pkwy., Ste. 206 • Ridgeland, MS 39157 • 601.366.8511 • Overby.net



For More Information:

SPRINGRIDGE ROAD, RAYMOND, MS 39154

ADDITIONAL PHOTOS









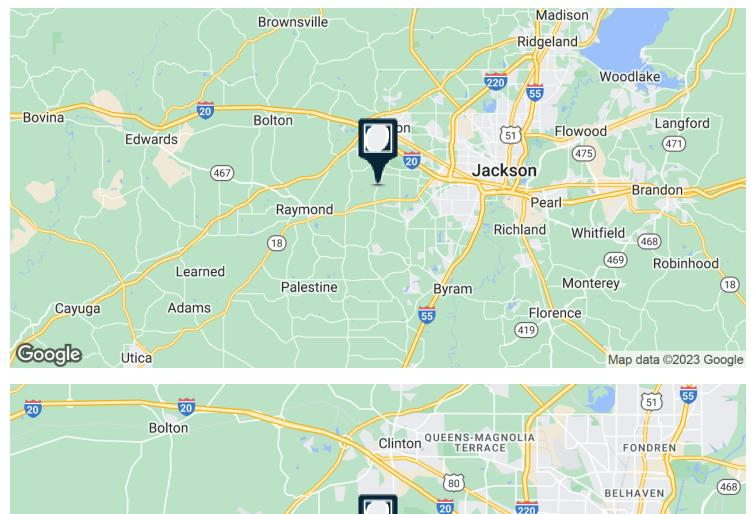
Overby Land • 800 Woodlands Pkwy., Ste. 206 • Ridgeland, MS 39157 • 601.366.8511 • Overby.net

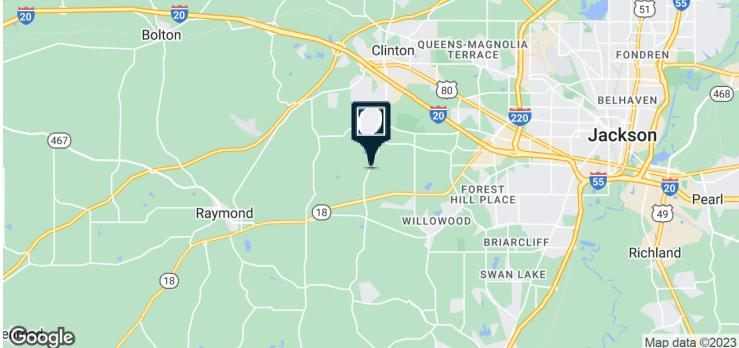


For More Information:

SPRINGRIDGE ROAD, RAYMOND, MS 39154

LOCATION MAP





Overby Land • 800 Woodlands Pkwy., Ste. 206 • Ridgeland, MS 39157 • 601.366.8511 • Overby.net



For More Information: